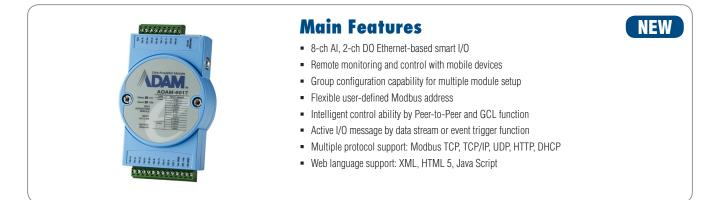
ADAM-6017

8-ch Isolated Analog Input Modbus TCP Module with 2-ch DO

FCCCE



Introduction

ADAM-6000 accomplishes the integration of automation and enterprise systems easily through internet technology, so that users can avoid changing the entire architecture of the control system and even remotely monitor the device status more flexibly. ADAM-6000 modules are empowered by peer-to-peer (P2P) and Graphic Condition Logic (GCL), and can perform as standalone products for measurement, control and automation. Instead of having additional controllers or programming, system configurations can be done in an extremely short time with the easy-to-use and intuitive graphic utility.

Features

Group Configuration Capability for Multiple Module Setup

To aid configuration and save time, engineers can configure and upgrade the firmware of multiple ADAM-6000s simultaneously.



Remote Monitoring and Control with Smart Phone

With support for HTML5, the ADAM-6000 can be monitored and controlled from any browser on mobile devices whilst in the field and when the engineer is connected to their network.



Advanced Security and High Reliability

All product specifications are subject to change without notice

AD\ANTECH

ADAM-6000 Ethernet I/O modules have fast response time, and advanced security and reliability. When communication is broken, the digital output module can generate predefined values to ensure safety.



Ethernet I/O Modules

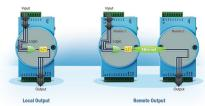
Peer-to-Peer

Modules will actively update the input channel status to specific output channels. Without dealing with the trouble of long distance wiring, users can define the mapping between a pair of modules.

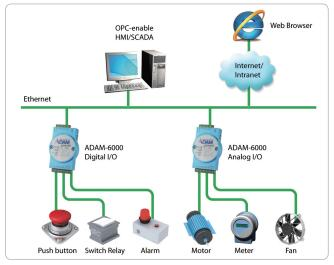


Graphic Condition Logic

Users can define the control logic rules through graphical configuration Utility, and download defined logic rules to specific ADAM module. Then, it will execute the logic rules automatically just like a standalone controller.



Architecture



More Information Click Here Last updated : 10-Jun-2014

Remote I/O

Specifications

Analog Input

Channels:	8 (differential)
Resolution:	16-bit
Sampling Rate:	10, 100 sample/second
Input Type:	mV, V, mA
Input Range:	±150mV, ±500mV,
	±1V, ±5V, ±10V,
	*0~500 mV, *0~150mV,
	*0~1, *0~5V, *0~10V,
	0~20 mA, 4~20 mA, *±20mA
Note! Input range with * is only supported by CE version	
Accuracy:	±0.1% (Voltage)
	±0.2% (Current)
Input Impedance:	$> 10M\Omega(voltage)$
	120Ω (current)
Common-Mode Voltage:	350 V _{DC}

Digital Output

Channels:	2
 Sink type: 	open collector to 30 V, 100 mA
Output Delay:	On: 100µs
	Off: 150µs

Over voltage protection (Max):42 V_{DC}

General

- LAN	10/100Base-T(X)
 Power Consumption 	2.7 W @ 24 V _{DC}
 Connectors 	RJ-45 (Ethernet),
	Plug-in screw terminal block (I/O and power)
 Watchdog 	System (1.6 second) and
	Communication (programmable)
 Power Input 	$10 \sim 30 V_{DC}$
 Dimensions (W x H x D) 	70 x 122 x 27 mm
 Enclosure 	PC
 Mounting 	DIN 35 rail, stack, wall
 Supports Peer-to-Peer, GCL 	

- Supports User Defined Modbus Address
- Supports Modbus/TCP, TCP/IP, UDP, DHCP and HTTP Protocol

ADAM-6017

Protection

- Power Reversal Protection
- Isolation Protection 2,000 V_{DC}

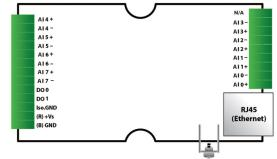
Environment

- Operating Temperature -20 ~ 70°C (-4 ~ 158°F)
- Storage Temperature -30 ~ 80°C (-22 ~ 176°F)
- Operating Humidity 20 ~ 95% RH (non-condensing)
- Storage Humidity 0 ~ 95% RH (non-condensing)

Software

- .NET Class Library (SDK) Windows and Windows CE Class Library, VB and VC# Sample Code for I/O Reading or Configuration and Communication
- Adam/Apax .NET Utility Network Setting, I/O Configuration, Data stream, P2P, GCL Configuration

Pin Assignment



Ordering Information

- ADAM-6017
- 8-ch Isolated Analog Input Modbus TCP Module with 2-ch DO

Accessories

- PWR-242
- PWR-243

PWR-244

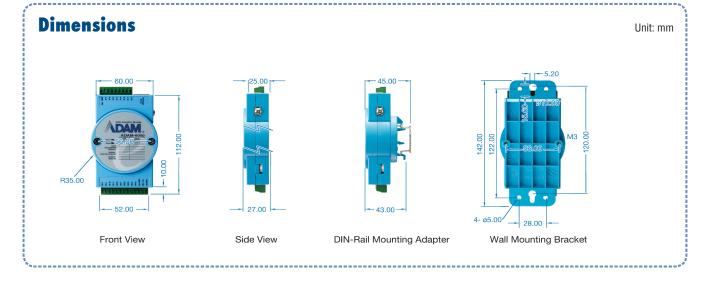
DIN-rail Power Supply (2.1A Output Current) Panel Mount Power Supply (3A Output Current)

Panel Mount Power Supply (4.2A Output Current)

Software

- PCLS-ADAMVIEW32
- PCLS-OPC/MTP30

ADAMView Data Acquisition Software OPC Server for Modbus/TCP protocol





www.L-TronDirect.com

800-830-9523

info@L-Tron.com

596 Fishers Station Dr | Victor, NY | 14564 | Suite 1 A

Get in touch with us on social media!

www.L-Tron.com